

COLLECTION

Surface finishes for operable partitions

CLASSIC COLLECTION

From partition to design element.



Discreet colours
Page 4-5



Aluminium Page 10 – 11



Strong colours
Page 6-7



Light wood shadesPage 12 – 13



Warm natural shades Page 8 – 9



Dark wood shades
Page 14-15

How do you turn a partition system into a design element? With colour and structure.

The world of colours offers the ideal tone and shade for almost any requirement, satisfying individual tastes and expressing unique identity. In private and in commercial buildings. From conservative to bold, from calming to stimulating – every colour and texture has its own character. The decorative finishes of the Classic Collection serve to create an exemplary appearance – and now in even more nuances.

Get to know the Classic Collection – and be inspired.

- High-quality laminate with melamine resin surface of parchment structure – RM (raw).
- Resistant to light, scratching, wear, tear and cracking, and also to standard acid-free household cleaners.
- No release of toxic, corrosive or other injurious substances in the event of fire.
- Surfaces can be cleaned with all common household cleaning products with the exception of those containing scouring agents.


DORMA Hüppe 3

DISCREET COLOURS

Refined reticence.




Discreet white and grey shades define elegant restraint and purist design. They add scope to interior architecture while enhancing the impression of space. And they harmonise particularly well with glass elements. The room gives a feeling of alluring generosity and openness. Unobtrusive, these shades impart a truly individual note.

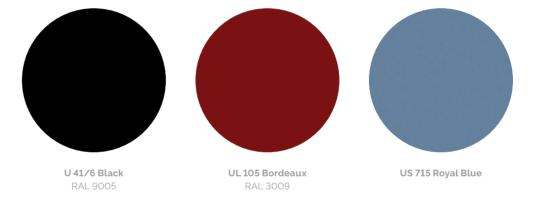


STRONG COLOURS

Setting a confident tone.




For a clear colour statement, we would recommend a decor finish in the colours black, bordeaux or royal blue. These shades will add accent to any interior ambience, generating an innate confidence tinged with extravagance. They impart to the variable, functional partition system an air of dominance, giving the room real personality.




WARM NATURAL SHADES

Expressing natural exuberance.



Natural colours such as cream, beige, magnolia and taupe create a pleasantly peaceful, gentle ambience, providing a background that elevates the overall spatial effect. Such tones synergise perfectly with cascading sunlight. Combined with materials such as decorative aluminium, partition systems in these colours create delightful contrasts.



ALUMINIUM

Emphasising functionality.



Aluminum is particularly suitable as an office finish, accentuating the perception of reputable restraint. The spatial feeling can be described as neutral and balanced. At the same time, this tone offers plenty of design freedom to impart to the interior a more unconventional note with fabrics or furnishings in vibrant colours, creating a timeless atmosphere of undiminished modernity.



F 140 Aluminium Light RAL 9006

LIGHT WOOD SHADES

Natural charm.



Decors in light wood shades create a spatial experience characterised by natural permanency, effortless harmony and easy uniformity. The fine wood grain structures of birch, maple and beech create a soft, elemental ambiance. Such finishes contrast well with fixtures and fittings in black with stainless steel or aluminum trim to produce a rounded appearance of natural appeal.



DARK WOOD SHADES

For contrasts rich in quality.



Dark wood shades are capable of creating a natural spatial feel that lends itself to contrasting decor. Concise in expression and exuding strength, they awaken associations of quality and precision craftsmanship. An operable partition system in such tones contrasts with white or grey, marrying nicely with them to generate an expectant atmosphere.



4. Il information subject to technical modification and error correction without notice.





dormakaba Group



DORMA Hüppe Raumtrennsysteme GmbH+Co. KG

Industriestraße 5
26655 Ocholt
GERMANY
P +49 4409 666-0
F +49 4409 666-489
info-hueppe@dormakaba.com
www.dorma-hueppe.com

AT

DORMA Hüppe Austria GmbH

Hollabererstraße 4b 4020 Linz AUSTRIA P +43 732 600451 F +43 732 650326 office@dorma-hueppe.at www.dorma-hueppe.at